# Homelessness





# 501c3 Non-Profit

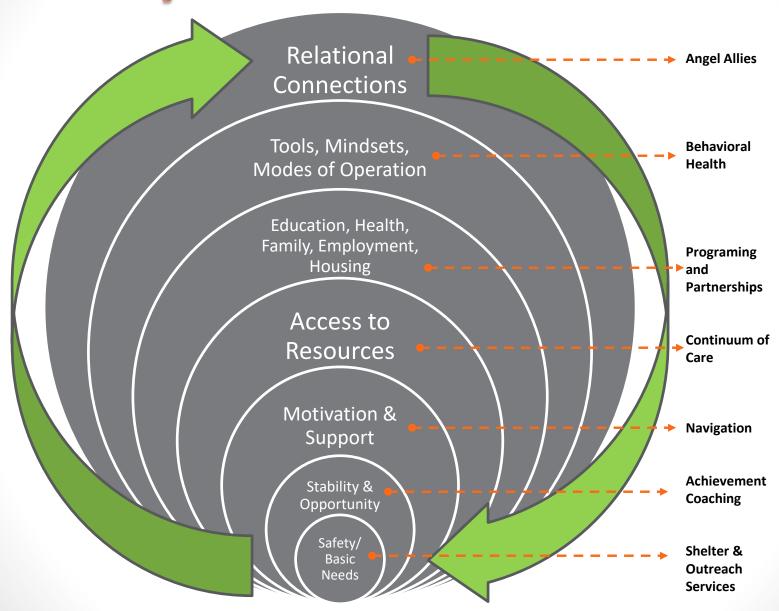
Homeless Services Since 2003 Serving 1300 People per Year

## What We're Doing



	4			10/2	Y	720
COMMUNITY SHELTER	FAMILY SHELTER	HOUSING	OUTREACH	BEHAVIORAL HEALTH	CHILDCARE	EMPLOYMENT
64-129 <b>BEDS</b>	50 beds	115 <b>units</b>	3 Teams	14 Member Team	Free 0-5 Years Old	Employment Pipeline
Case Management	Case	<b>80</b> Permanent Supportive	Western Co.	Counseling	Development	Training
Meals & Showers	Management  Meals &  Showers	35 Rapid Re-Housing	Eastern Co. Perris	Crisis Intervention	Transportaion Supplies	Preparation Placement
	JI IOVVCI S	riorrodarig	PULIS .	Life Skills		Support

## **A System of Solutions**




## What We're Doing















## What We're Doing

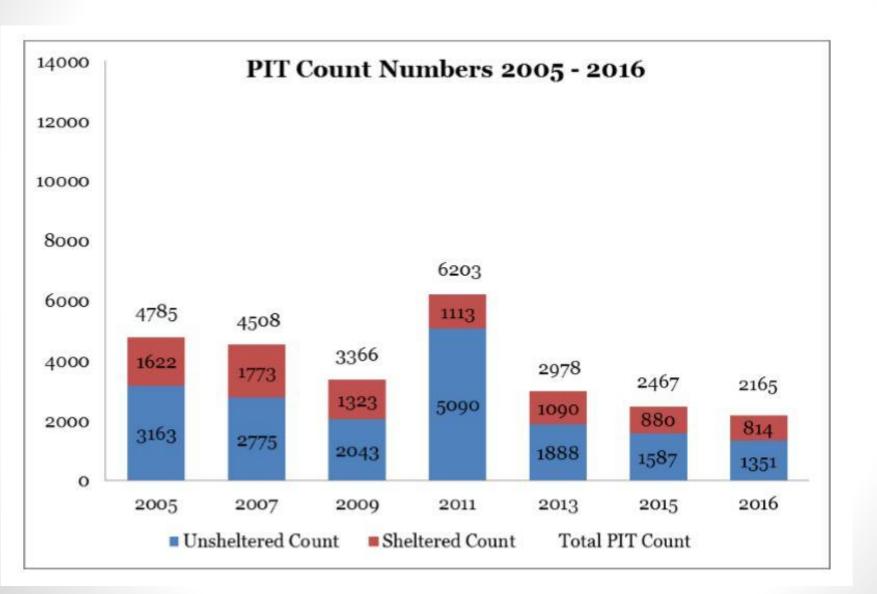
RIVERSIDE	<ul> <li>Outreach Team in Riverside</li> <li>Access Center and Possible Expansion of Homeless Campus</li> <li>16 Units of Supportive Housing</li> <li>Riverside Works (in the works) = Goal: 20 People Employed Each Year</li> <li>Grant Funds toward Path of Life Community Shelter and Operation Safe House</li> </ul>
	<ul> <li>DPSS = Continuum of Care Lead Agency</li> <li>RUHS, Behavioral Health = Housing, Outreach, Mental Health, Coordinated Entry</li> <li>Sherriff = HOT Team</li> <li>EDA = Grants for Rapid Re-housing and Outreach</li> <li>Housing Authority = Section 8 and VASH</li> </ul>
	<ul> <li>VASH</li> <li>Outreach Team</li> <li>US Vets = Permanent and Transitional Housing for Vets</li> <li>Lighthouse = Outreach, Permanent Supportive Housing, Rapid Rehousing</li> </ul>
Non- Profits	<ul> <li>Operation Safehouse = Shelter/Housing for Youth and Transitional Aged Youth</li> <li>Other Shelter Programs = CVRM, Roy's, Valley Restart, Martha's Village, CNRM</li> <li>Various Efforts = Bread and Water Ministries, Food Pantries, Project Touch, etc</li> </ul>

#### **211** Riverside County

#### **Top Most Referred Agencies**

1.	Riverside County Department of Public Social Services 10.40%
2.	Community Action Partnership of Riverside County 7.96%
3.	Catholic Charities 6.43%
4.	Path of Life Ministries5.49%
5.	Riverside County Housing Authority 4.35%
6.	Riverside University Health System - Behavioral Health 4.16%

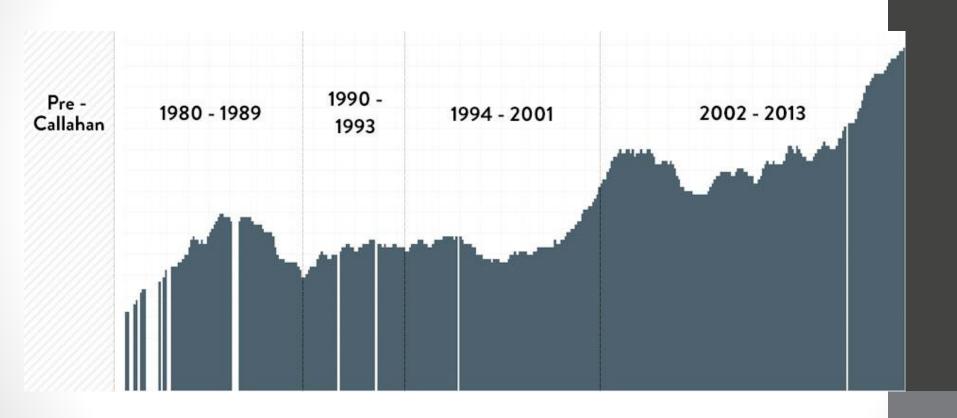
#### Local #'s



### Local #'s

City	2016 Count	2017 Count	Change	% Change
Blythe	63	59	-4	-6.3%
Cathedral City	27	44	17	63.0%
Coachella	59	81	22	37.3%
Desert Hot Springs	28	43	15	53.6%
Indian Wells	0	0	0	-
Indio	70	89	19	27.1%
La Quinta	8	2	-6	-75.0%
Palm Desert	19	28	9	47.4%
Palm Springs	83	138	55	66.3%
Rancho Mirage	3	0	-3	-100.0%
TOTAL	360	484	124	34.4%

#### **National Trends**



New York Coalition to End Homelessness

Annual cost of a person being homeless for a year: \$67,000.00 - \$100,000.00

\$67,000.00 x 484 individuals = \$32,428,000.00/year (+ compound by # of years and cost of lost opportunity)

Osceola County, Florida, tracked **37 homeless people** arrested **1,250 times** over 10 years for **61,896 total days of incarceration.** Here's what they cost:

\$130,000 \$4,951,680 \$1,336,225

Booking costs

Booking costs

Booking costs

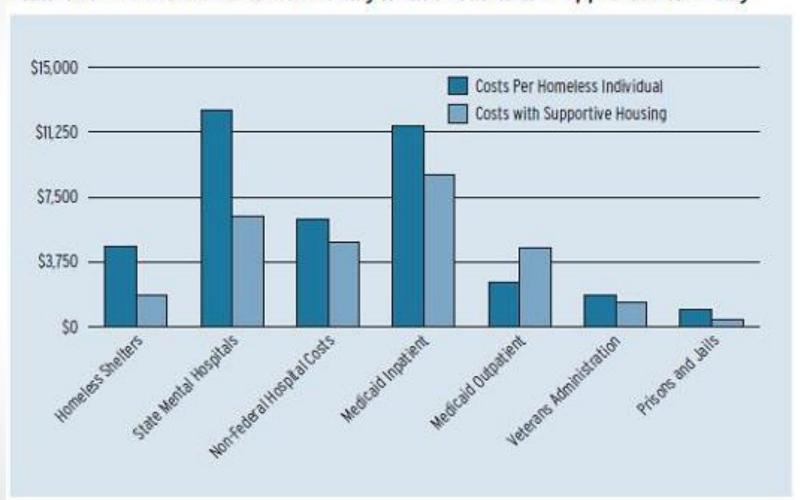
Mental-health care in jail

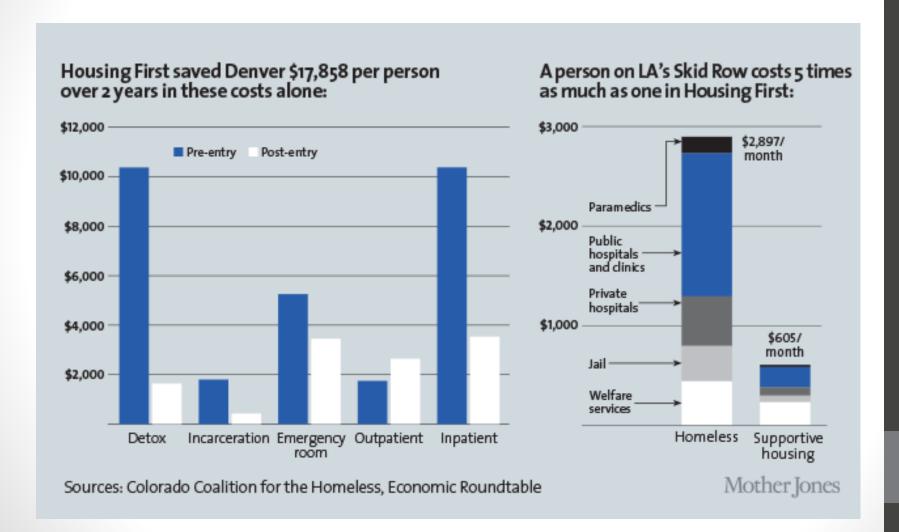
= \$6,417,905

Source: The 2014 Annual Homeless Assessment Report (AHAR) to Congress

Mother Jones

#### Exhibit 1. Cost Reductions Resulting from Permanent Supportive Housing

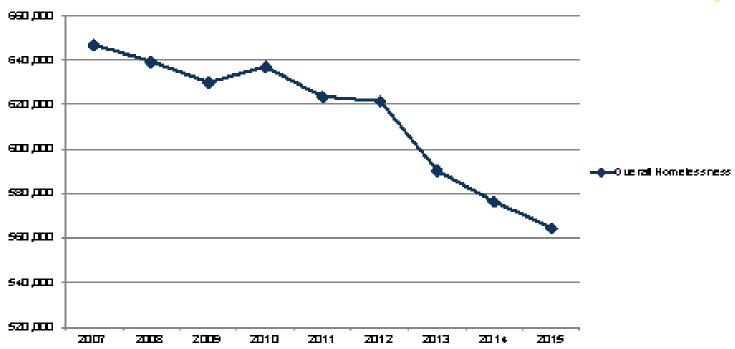




#### Good News: National Trends

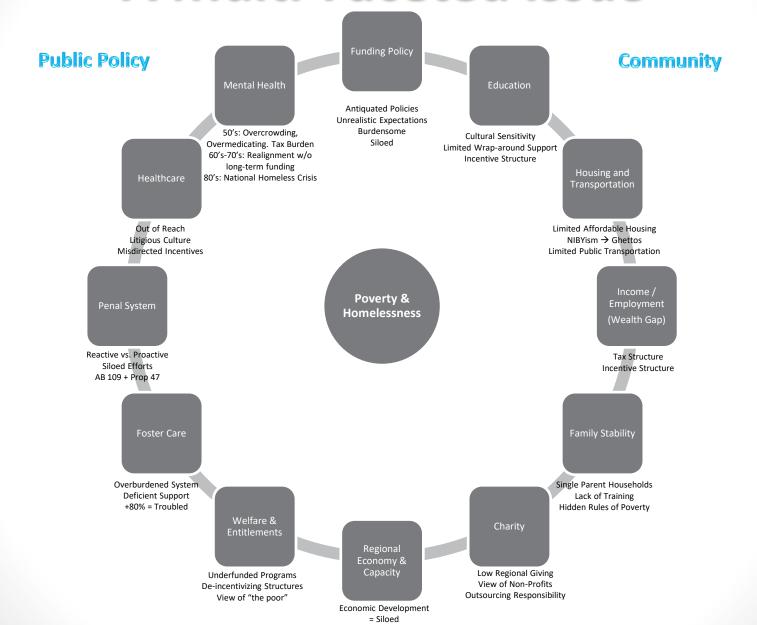
#### NATIONAL TRENDS IN HOMELESSNESS





Source: National Alliance to End Homelessness (NAEH)

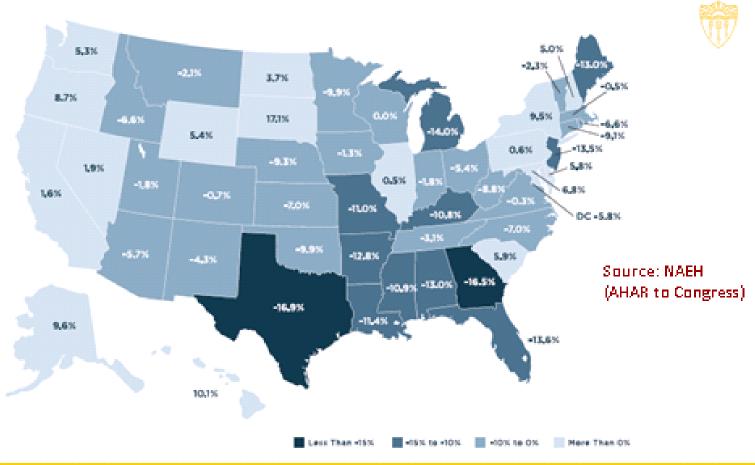
#### A Multi-Faceted Issue



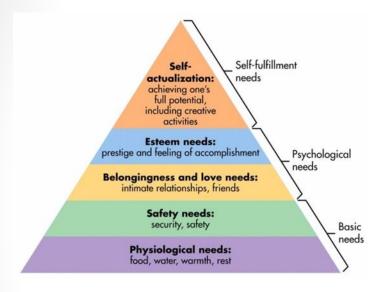


#### National Trends

CHANGE IN OVERALL HOMELESSNESS, 2014-2015



#### What We've Learned



If someone's basic safety and survival needs are secure, they will have mental and emotional margin to focus on deeper issues;

If, with that margin, they develop an internal motivation to create their preferred reality, then they will move forward in doing so;

If a motivated person has clear access to resources, tools, and opportunities to accomplish their goals AND if that person develops the personal mindsets and modes of operations they need to successfully implement the resources, tools, and opportunities, then that person will experience positive results from their efforts and keep moving forward;

Relational Support (formal/professional, and especially informal/models) are required for sustained success and transformation.



# What's Needed – Addressing the Crisis

Getting the Job Done			
<u>Sustenance</u>	<u>Case Management</u>	<u>Supportive Services</u>	
<ul> <li>Emergency Shelter</li> <li>Food/Clothes/Hygiene</li> <li>Housing/Rents</li> <li>Utilities</li> <li>Household Supplies</li> </ul>	<ul> <li>Outreach</li> <li>Navigation</li> <li>Behavioral Health</li> <li>Employment Support</li> <li>Life Skills</li> </ul>	<ul> <li>Medical/Dental Services</li> <li>Transportation</li> <li>Mental Health</li> <li>Childcare</li> <li>Educational Support</li> <li>Recovery Services</li> <li>Children's Services</li> <li>Spiritual Guidance</li> </ul>	

We know what to do, and we know how to do it!













East Valley City	# of Housing Participants
Bermuda Dunes	2
Cathedral City	1
Coachella	1
Desert Hot Springs	8
Indio	5
La Quinta	1
Palm Desert	1
Palm Springs	1
Ripley	1
TOTAL	21

**Unduplicated East Valley Residents in POLM Shelters: 22** 

## Story of Success: Ms. Sarah

- Homeless in Palm Springs for more than ten years.
- Struggling with addiction
- The victim of domestic violence.
- Now housed and in recovery from addiction!
- Spent her first Mother's Day with her little girl.
- Employed within days of being housed.
- Loves her job and joyful about her housing.

## Story of Success: Ms. Sarah






Prevention	Diversion	Crisis
		Stabilization
Outreach	Counseling	Emergency Housing
Hotline	Rapid Rehousing	
		Case Management
Rental Assistance	Case Management Behavioral Health	Basic Needs
Referrals	Employment	

Prevention	Projections
Outreach/Interventions	80 Interventions
Hotline	960 Referrals
Rental Assistance	40 Preventions
Referrals	960 Referrals



Diversion	Projections
Housing Counseling	480 Encounters
Rapid Re-Housing - CVAG	18 Households
Rapid Re-Housing - Other	48 Households
Case Management	66 Households
Behavioral Health	38 Households
Employment Support	38 Households



<b>Crisis Stabilization Housing</b>	Projections
Emergency Housing	90 Individuals
Case Management	90 Individuals
Basic Needs – Laundry, Clothing, Food Transportation	90 Individuals

12 Scattered Site Homes
Daily Visits and Support
Goal: Rapid Rehousing